

A new setup for giant soap films characterization

Sandrine Mariot, Marina Pasquet, Vincent Klein, Frédéric Restagno, Emmanuelle Rio

▶ To cite this version:

Sandrine Mariot, Marina Pasquet, Vincent Klein, Frédéric Restagno, Emmanuelle Rio. A new setup for giant soap films characterization. European Physical Journal E: Soft matter and biological physics, 2021, 44 (4), pp.52. 10.1140/epje/s10189-021-00054-5 . hal-04030582

HAL Id: hal-04030582 https://universite-paris-saclay.hal.science/hal-04030582

Submitted on 15 Mar 2023

HAL is a multi-disciplinary open access archive for the deposit and dissemination of scientific research documents, whether they are published or not. The documents may come from teaching and research institutions in France or abroad, or from public or private research centers. L'archive ouverte pluridisciplinaire **HAL**, est destinée au dépôt et à la diffusion de documents scientifiques de niveau recherche, publiés ou non, émanant des établissements d'enseignement et de recherche français ou étrangers, des laboratoires publics ou privés.

A new setup for giant soap films characterization

Sandrine Mariot^a, Marina Pasquet, Vincent Klein, Frédéric Restagno, and Emmanuelle Rio

Université Paris-Saclay, CNRS, Daboratoire de physique des solides, 91405 Orsay, France

Abstract Artists, using empirical knowledge, manage to generate and play with giant soap films and bubbles. Until now, scientific studies of soap films generated at a controlled velocity and without any feeding from the top, studied films of a few square centimeters. The present work aims to present a new setup to generate and characterize giant soap films $(2 \text{ m} \times 0.7 \text{ m})$. Our setup is enclosed in a humidity-controlled box of 2.2 m high, 1 m long, and 0.75 m large. Soap films are entrained by a fishing line withdrawn out of a bubbling solution at various velocities. We measure the maximum height of the generated soap films, as well as their lifetime, thanks to automatic detection. This is allowed by light-sensitive resistors collecting the light reflected on the soap films and ensures robust statistical measurements. In the meantime, thickness measurements are performed with a UV–VIS-spectrometer, allowing us to map the soap film's thickness over time.

1 Introduction

Artists combine formulation and practice to generate giant soap films and play with their shapes and bright colors [23]. They manage thereby to generate huge bubbles, up to several meters high: the world record for the tallest free-standing soap bubble is 10.75 m high [24]. Such big and fragile objects are not only fascinating, but they also raise specific scientific questions important for industrial aspects, as well as for the global comprehension of the phenomenon: what is the role of physical chemistry on the stability of the films? What are the role of inertia and gravity on the foam film generation and stability? The work on large foam films will shed a new light on these questions, which can be very useful to build a comprehensive of the foam films stability.

Up to now, most experimental studies have been focused on soap films generation at small scales, up to less than 5 cm high, as we can see in Fig. 1 [1,1,3,6,8,20–22]. These soap films were generated at low velocities, less than a few centimetres per second. Lionti-Addad et al. [14], Cohen-Adad et al. [8], Adelizzi et al. [3] and Berg et al. [6] have studied the withdrawal of entrained films with different surfactants and hydrosoluble polymers. They have measured film thicknesses h by light reflectivity, in order to investigate the area of validity of Frankel's law. For a solution of viscosity η and surface tension γ , the entrained film thickness

predicted by the Frankel's law [16] is :

$$h_{\rm F} = 1.89\kappa^{-1} {\rm Ca}^{2/3} \tag{1}$$

where $\kappa^{-1} = (\gamma/\rho g)^{1/2}$ is the capillary length and Ca = $\eta V/\gamma$ the capillary number. Van Nierop et al. [26] have compiled experimental data from the literature on the thickness of soap films as a function of their entrained velocity. They have shown that the Frankel's law in Ca^{2/3} corresponds well to the experimental data, nevertheless deviations from this law appear at "large" capillary number Ca $\gtrsim 10^{-3}$. In this article we will show that we can reach much larger values of Ca.

More recently, Saulnier et al. [20,21] have studied entrained small films stabilized either by $C_{12}E_6$ (hexaethylene glycol monododecyl ether) or by SDS (sodium dodecylsulfate). They have studied the rupture of the films created by a frame pulled out of a liquid bath [20]. They obtained the same lifetime for the different surfactants, and conclude that the film's maximum length does not depend on the physico-chemistry. On the other hand, the artists who make giant bubbles pay attention to the composition of the solutions they use: with this new setup, we will be able to work under controlled conditions and see whether or not the solutions play a role in the stability of the giant films.

The aim of this article is to present a new setup to generate giant soap films at controlled velocities, comparable to those applied by the artists when they create bubbles by hand. We thus need to increase by a factor of 300 the pulling velocity compared to previous experiments [3, 8, 20, 21]. Until now, no study has

^ae-mail: sandrine.mariot@universite-paris-saclay.fr (corresponding author)

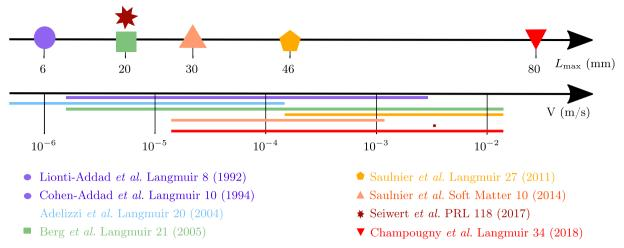


Fig. 1 Schematic diagram of the range of maximum lengths and velocities studied in the literature for soap films generated by pulling a frame out of a liquid bath

been carried out during films generation at such velocities (Fig. 1). We also need to increase the size of the soap films by more than a factor of 40 compared to the maximum size reported in the literature. Note that the question that we want to arise here is the stability of giant soap films during and after their generation, which is a problem different than the stability of films fed from the top. The latter are called "curtains" in the literature, and many studies have been carried out to characterize them [2, 11, 19], to use them as a support to study two-dimensional problems such as turbulence [9,10,17] or to investigate three-dimensional hydrodynamic problems (impact of liquid jets on the films [5], the formation of bubbles $[18], \ldots$). The largest curtain made in a laboratory had a height of 20 m by a width of 4 m [17], much longer than any laboratory non fed foam film. This work of research has led Ballet & Graner [4] to make similar experiments in an approach of popularization of sciences. The highest soap film made in this context was created at the Palais de la Découverte (Paris) with a height of 18 m and a width of 3.40 m.

We present a new setup allowing to create 2 m height soap films with a width of 0.7 m. We reach high entrained velocity, from 20 cm/s up to 250 cm/s by combining efficient motors, meaning that the capillary number Ca goes up to 10^{-1} for typical aqueous solutions and the Weber number We goes up to 400 (see Table 1). This will be fully described in Sect. 2. In Sect. 3, we will see that we can work in a controlled environment where the humidity is regulated and measured. Indeed, knowing the ambient humidity during the generation is important and few experiments have been done in this way [7, 12, 13, 15], whereas Champougny et al. [7] reported in a recent work that the evaporation has a huge impact on the film rupture. In Sect. 4, we will describe all the measurements allowed by this setup. In particular, we will show that the automatization allows us to have a robust statistical analysis and accuracy, which is necessary as shown by Tobin et al. [25].

Table 1 Dimensionless numbers

Velocity	V = 20-250 cm/s
$We = \rho V^2 \kappa^{-1} / \gamma$	We = 2-400
$Ca = \eta V / \gamma$	$Ca = 8.10^{-3} - 1.10^{-3}$

2 Setup

2.1 Mechanical parts

The overall setup that we have designed, shown in Fig. 2, is composed of $30 \times 30 \text{ mm}^2$ aluminium square profiles (Bosh Rexroth purchased from Radiospare) assembled together as a parallelepiped with overall dimensions of 2.2 m \times 1 m \times 0.75 m. At the top, 2 coupled motors (Fig. 3), combined with pulleys, entrain two toothed drive belts, 1 cm \times 4.03 m (purchased from CourroiesConcept) at a constant and controlled velocity. This allows to transform the rotational movement of the motors into a vertical translation for the belts. As the initiator of the soap film, a fishing wire, with a diameter of 0.74 mm (made in fluorocarbon) is fixed perpendicularly to the belts. The soap films are created when the fishing line is withdrawn out of the bubbling solution.

The combined stepping motors (SM56 3 18 J4.6 and associated variators, purchased from Rosier Mecatronique, holding torque ranging from 0.3 to 38 Nm) shown in Fig. 3a are chosen so that we can control the acceleration and deceleration of the rotational axis. The acceleration time of the motors is 100 ms. Attached to the rotational axe of the stepping motor, a pulley with an external diameter of 25.06 cm (Fig. 3b) is coupled to a second pulley with a diameter of 70 cm (Fig. 3c) thanks to a belt (Fig. 3d) which allows to multiply the rotational speed by a factor 2.8. A 3D-printed part, (in green in Fig. 3) where ball bearings are inserted, transmit the movement to another pulley (Fig. 3c), which

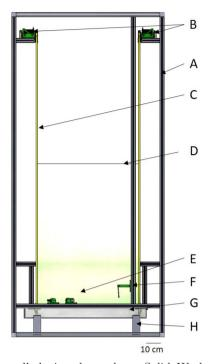


Fig. 2 Overall device shown by a Solid Works drawing. The frame (A) is composed of Dural profile and can be closed to control the humidity. At the top, coupled motors (B) are combined to pulleys which entrain toothed drive belts (C) that cause a linear motion to the fishing wire (D). At the bottom, a parallelepipedic glassy tank (G), lying on stands (H), contains the soapy solution. A white light spot coupled to 3 light-sensitive resistors (E) is used to detect the film presence and a UV-VIS spectrometer (F) to study the thickness

drives the belt on which the films are formed. Indeed, at the bottom of the setup, placed vertically to this third pulley, there is another identical pulley which is in the liquid bath (Fig. 4D). These toothed belts allow to obtain a certain rigidity in the system and to be able to impose a high rotation speed on the pulleys, without any risk of belts slipping. All of these elements are placed so that the driven belts are vertical and parallel (Fig. 2C). The fishing wire (Fig. 2D) is attached perpendicularly to the vertical belts, thanks to a micrometric screw and a 3D-printed notched ring attached to the belts. The horizontality of the fishing wire has to be carefully controlled. Indeed a curvature of the wire would lead to gradients of drainage along the film during the experiment.

The soap container is a home-made glass tank (Fig. 2G), with the dimensions of 80 cm long, 12 cm large and 8 cm high. As the length and strain of the 2 vertical belts are fixed, the height of the container is fixed with stands (Fig. 2H), so that half of the pulley can be immersed in the soapy solution.

In order to detect the soap films presence, we use a reflection technique. We fix a lighting device (white light torch) on a profile (Fig. 2E) placed just above the top of the container, at an altitude d (see Fig. 4b)). Three combined light-sensitive resistors (NSL-19M51 purchased from Radiospare) collect the reflected light and assess the presence of a film. During a run, we continuously save the reflected intensity collected by the light-sensitive resistors and compare it to a reference intensity, which corresponds to the room lighting before generating a soap film. As soon as a film is generated and has reached the light-sensitive resistors position, the collected intensity increases and a timer starts until its rupture. We can then obtain the lifetime as well as the maximum length of the soap films (see Sect. 4.1). This also allows to automatically start the generation of a new film after the rupture.

A UV–VIS spectrometer (Nanocalc 2000 with a 400 μ m diameter fiber, purchased from Ocean Optics), shown in Fig. 4G, is placed on an aluminium profile along the height and we can vary its position (denoted H in Fig. 4b)). This allows to measure the film thickness, as it is described in Sect. 4.2.

When a soap film is entrained, the pulleys rotate in the tank containing the soapy solution: this results in the creation of foam, which changes the conditions of the generation and can even inhibit the formation of soap films. To overcome this problem and to be able to have statistical measurements, we set up an automatic ethanol spray that destroys the foam. To do this, we connected two ethanol sprayers to compressed air using a programmable solenoid valve. We can therefore choose the duration of spraying, as well as its frequency, allowing us to generate films under similar conditions.

2.2 Interface and control

Most of the components are connected to an electronic box that hosts programmable microcontroller boards (NXP LPC1768 MCU, purchased from Radiospare), which is depicted in Fig. 5. The first board is related to the motors, the reflected light device, and the ethanol sprayers, and the second one to the humidity sensors so that there is no conflict with the MCU timers. Using a code editor and a C/C++ compiler, we then create the user interface with LabVIEW. The UV–VIS spectrometer device is a portable device, controlled by another computer.

At the beginning of an experiment, the user interface allows to redefine the position of the origin (corresponding to the surface of the liquid in the bath) and to generate unique soap films to perform some tests. For statistical analysis, cycles can be conducted, i.e. successive film generation can be initiated automatically. The user can choose the height target, the entrained velocity, the number of cycles, and the frequency of use of ethanol sprayers. In each cycle, the lifetime of the soap films, their height as well as the humidity, and the temperature in the enclosed box are automatically recorded.

As rotational motors need an acceleration time, acceleration is made before the fishing line reaches the surface of the soapy solution. The acceleration phase occurs in the bath, and when the film gets out the

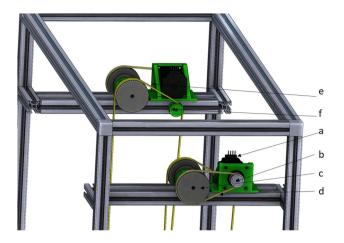


Fig. 3 The stepping motor (a) entrains a first pulley (b), diameter 25.06 mm, that is coupled to a second pulley (c), diameter 70 mm, thanks to a band (d). It allows to multiply the speed. The bands (e) strain leading the soap film is set by a round 3D printed piece (f)

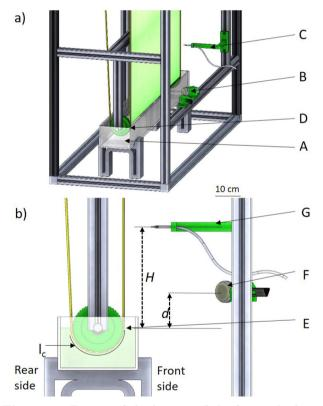


Fig. 4 a 3-D view of the bottom of the frame. A glassy tank (A) contains the soapy solution. A white light spot coupled to 3 photodiodes (B) is used to detect the film presence and a UV-VIS spectrometer (C) to study the thickness. The fishing line is entrained by the movement of the pulleys (D). **b** Side drawing of the trough. Half of the pulley is immersed in the soapy solution (A). (B) shows the position where the film is generated. **d** represents the fixed distance between the lighting (B) and the beginning of the film at the surface. H represents the variable distance of the spectrometer (D) along the height of the film. l_c , the circular length, is fixed into the program

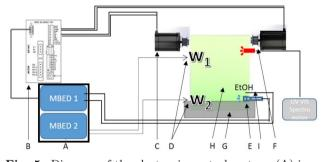


Fig. 5 Diagram of the electronic control system. (A) is an electronic box with 2 MBED microcontrollers. The first one controls the variators (B) of the motors (C) and the photoconductive cells (E), the second one controls the humidity captors (D), placed respectively at the top and at the bottom of the film. (F) is the spectrometer, (G) is the tank, (H) represents a soap film. This scheme is not to scale

entrained velocity is constant. The circular length l_c in Fig. 4 represents the added length ran by the fishing line when accelerating. To check that the velocity is actually constant, we have measured for 6 different velocities, the height reached by the fishing line over time using a high-speed camera (Photron Fastcam SA3) at 125–250 frames per second. The videos obtained allow to locate the fishing line relative to the surface of the solution, and to compare this to the expected height, corresponding to the product of the velocity multiplied by time. As can be seen in Fig. 6, the measured and expected height are in agreement, which allows us to validate the system developed for controlling the entrained velocity.

3 Controlled environment

Evaporation has an important impact on the stability of soap films [7]. It is thus essential to control it in the

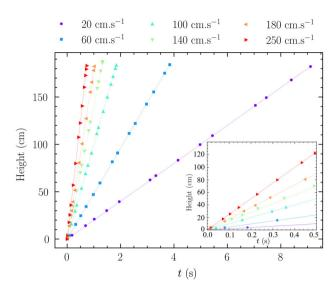


Fig. 6 Altitude reached by the fishing line as a function of time. The dots represent measurements made with a high-speed camera with a frame rate equal to 125 for velocities between 20 and 140 cm s⁻¹, and a frame rate equal to 250 for the velocities 180 and 250 cm s⁻¹. The dotted lines correspond to the theoretical height $V \times t$. The inset is a zoom of this graph at short times, for t < 0.5 s

environment where the films are generated and to be able to measure it over time.

For this purpose, and to protect the films from "draughts", the setup is enclosed with PVC films and PMMA doors. Two-room humidifiers, one at the top and one at the bottom of the frame, are used. Humidity and temperature sensors (SHT25 purchased from Radiospare) are present in the chamber to measure the humidity and temperature over time. The humidifier at the bottom (Okoia AH450) allows us to select the target humidity and the humidifier at the top (Bionaire BU1300W-I), which has an adjustable flow rate, allows us to have more homogeneous humidity in the enclosure. This one is set manually at the beginning of an experiment.

If we want to work for example at 60 % humidity, we can keep it for more than 30 hours (this is longer than the classical experience times) with an absolute accuracy of 4 % as can be seen in Fig. 7. The temperature is measured throughout the experiments with an accuracy of 0.1 °C and corresponds to the room temperature which is about 22 °C.

4 Measurements

4.1 Films lifetime

In this controlled environment, the automatic detection of the films, thanks to the lighting system presented in Sect. 2.1, allows us to measure the film's lifetime and to ensure their statistical significance. In this paper, all

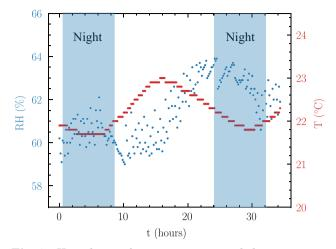


Fig. 7 Humidity and temperature recorded over time in the enclosed box for 30 h, for an experiment performed at $\rm RH=60\pm4\%$

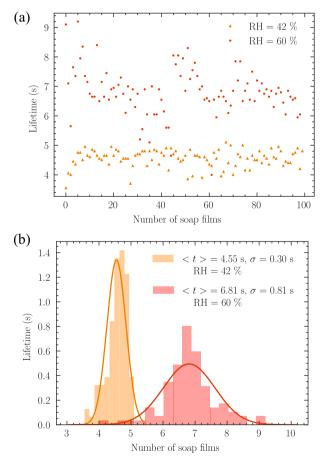


Fig. 8 a Lifetime measurement of 100 soap films along an experiment performed at a velocity of 20 cm s⁻¹ with controlled humidities of 42% and 60%. The soap films break during their generation. **b** Histograms obtained for these two experiments. The lines represent the normal distribution

soap films are made with a 4% solution of dishwashing liquid (Fairy Original from Procter & Gamble) dissolved in ultrapure water (resistivity > 18.2 M Ω .cm). Figure 8a shows the lifetime successive measurements

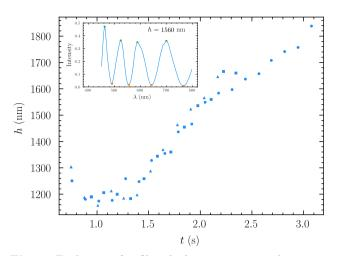


Fig. 9 Evolution of a film thickness over time during its generation at a velocity of 60 cm s^{-1} , 13 cm above the soapy solution bath. Each symbol represents a different experiment. Here the measurement was repeated 3 times to check the reproducibility. The inset represents the spectrum of the intensity reflected by a given soap film as a function of the wavelength (blue line: signal; orange squares: minimum detected; green circles: maximum detected). For this spectrum, the film thickness measured is $h = 1560 \pm 10$ nm

of 100 soap films generated continuously at a velocity of 20 cm s⁻¹. The relative humidity is fixed at 42 $\% \pm$ 4% (in orange) and $60\% \pm 4\%$ (in red) humidity. The bottom axis indicates the number of successive films generated during a cycle. For these experiments, soap films break during their generation. The obtained histograms of these measurements are shown in Fig. 8b. For a given humidity, we measured well-defined distributions. The lines represent the corresponding normal distribution. As expected [7, 15], the average lifetime increases with humidity. For soap films generated at 20 $\mathrm{cm} \mathrm{s}^{-1}$, we measure an increase of the lifetime from 4.55 s at 42% to 6.81 s at 60%.

4.2 Thickness measurements

To study film stability in more detail and to characterize them in the regime of high entrained velocities, it is particularly relevant to be able to measure also their thickness. For that, we used the UV-visible spectrometer described in Sect. 2.1. We are thus able to map the thickness of the soap films as a function of the entrained velocity and humidity over time. An example of a spectrum measured for a film thickness $h = 1560 \pm 10$ nm is given in the inset of Fig. 9. The measured spectra are analysed with a Python script. The maxima and minima are detected, which allows to determine the best thickness that fit the data with a resolution close to 10 nm. The spectra are recorded every 100 ms.

By positioning the spectrometer in the center of the soap film, 13 cm above the soapy solution bath, we recorded its thickness overtime during its generation at a velocity of 60 cm s^{-1} . As can be seen in Fig. 9,



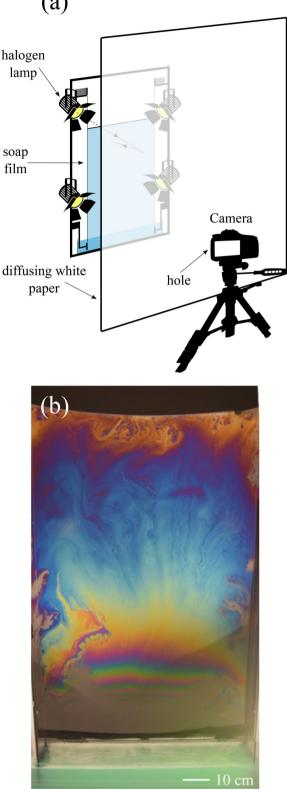


Fig. 10 a Experimental setup used to visualize soap films. **b** Photograph obtained by using this set-up with a Nikon D7200 camera and a large angle objective lens. The film is generated at a velocity of 50 cm s^{-1} at a height of 120 cm with a 4% Fairy solution

the soap film thickens overtime at this position. This is the first time that this behavior of film thickening is observed during the generation. This setup will thus allow us to study in more detail the impact of inertia on the stability of soap films.

4.3 Films visualization

The inhomogeneity of the soap film's thickness gives rise to beautiful inhomogeneities of color on the surface of these films. These colors are due to light interference between the two air/liquid interfaces of the soap film. Each color is characteristic of thickness and the more intense are the colors, the thinner is the film. To visualize this, we installed the setup shown in Fig. 10a, which allows us to get photographs from the films.

To illuminate uniformly the soap films, we use a large white photo studio background paper, which will serve as a reflector. We made a hole in it to pass the largeangle Nikon lens (AF-P DX 10-20 mm) of a Nikon D7200 camera. We also use 4 halogen lamps, attached to the frame of the setup. The light emitted by these lamps will then be reflected by the large white paper towards the soap films: the colors then appear on their surface, without any parasitic reflection (see Fig. 10b).

5 Conclusion

In this paper, we presented a new automatized setup for the generation of unfed giant soap films. With it, we can control the height (up to 2 m) and the entrained velocity (up to 2.5 m/s). This allows us to work in an unexplored regime for the generation of soap films withdrawn by pulling out a frame of a soapy solution, which corresponds to the regime used by the bubbling artists. In parallel, we can also control the ambient humidity and the physico-chemistry of the solutions. Implemented reflective setup and UV-VIS spectrometer gives information about the lifetime and the thickness of the films. Thanks to automatic repetitions of the experiments, we can access robust statistical information on the rupture process. These numerous diagnostics allowed by this promising setup will help us to study the stability of giant soap films in a controlled environment.

Acknowledgements We acknowledge funding from ESA (MAP Soft Matter Dynamics and contract 4000115113) and CNES (through the GDR MFA).

References

 N. Adami, H. Caps, Capillary-driven two-dimensional buoyancy in vertical soap films. EPL (Europhys. Lett.) 106(4), 46001 (2014)

- N. Adami, H. Caps, Surface tension profiles in vertical soap films. Phys. Rev. E 91(1), 013007 (2015)
- E.A. Adelizzi, S.M. Troian, Interfacial slip in entrained soap films containing associating hydrosoluble polymer. Langmuir 20(18), 7482–7492 (2004)
- P. Ballet, F. Graner, Giant soap curtains for public presentations. Eur. J. Phys. 27(4), 951–967 (2006)
- S. Basu, A. Yawar, A. Concha, M.M. Bandi, On angled bounce-off impact of a drop impinging on a flowing soap film. Fluid Dyn. Res. 49(6), 06550 (2017)
- S. Berg, E.A. Adelizzi, S.M. Troian. Experimental Study of Entrainment and Drainage Flows in Microscale Soap Films, p. 10
- L. Champougny, J. Miguet, R. Henaff, F. Restagno, F. Boulogne, E. Rio, Influence of evaporation on soap film rupture. Langmuir 34(10), 3221–3227 (2018)
- S. Cohen-Addad, J.-M. di Meglio, Stabilization of aqueous foam by hydrosoluble polymers. 2. Role of polymer/surfactant interactions. Langmuir 10(3), 773–778 (1994)
- 9. H. Kellay, Hydrodynamics experiments with soap films and soap bubbles: a short review of recent experiments. Phys. Fluids **29**(11), 111113 (2017)
- H. Kellay, W.I. Goldburg, Two-dimensional turbulence: a review of some recent experiments. Rep. Prog. Phys. 65(5), 845–894 (2002)
- I. Kim, S. Mandre, Marangoni elasticity of flowing soap films. Phys. Rev. Fluids 2, 082001 (2017)
- X. Li, S.I. Karakashev, G.M. Evans, P. Stevenson, Effect of environmental humidity on static foam stability. Langmuir 28(9), 4060–4068 (2012)
- X. Li, R. Shaw, P. Stevenson, Effect of humidity on dynamic foam stability. Int. J. Miner. Process. 94(1–2), 14–19 (2010)
- S. Lionti-Addad, J.M. Di Meglio, Stabilization of aqueous foam by hydrosoluble polymers. 1. Sodium dodecyl sulfate-poly(ethylene oxide) system. Langmuir 8(1), 324–327 (1992)
- J. Miguet, M. Pasquet, F. Rouyer, Y. Fang, E. Rio, Stability of big surface bubbles: impact of evaporation and bubble size. Soft Matter 16(4), 1082–1090 (2020)
- K.J. Mysels, K. Shinoda, S. Frankel, Soap films: studies of their thinning and a bibliography (Pergamon, New York, 1959)
- M.A. Rutgers, X.L. Wu, W.B. Daniel, Conducting fluid dynamics experiments with vertically falling soap films. Rev. Sci. Instrum. **72**(7), 3025–3037 (2001)
- L. Salkin, A. Schmit, P. Panizza, L. Courbin, Generating soap bubbles by blowing on soap films. Phys. Rev. Lett. 116, 077801 (2016)
- A. Sane, S. Mandre, I. Kim, Surface tension of flowing soap films. J. Fluid Mech. 841, R2 (2018)
- L. Saulnier, L. Champougny, G. Bastien, F. Restagno, D. Langevin, E. Rio, A study of generation and rupture of soap films. Soft Matter 10, 2899–2906 (2014)
- L. Saulnier, F. Restagno, J. Delacotte, D. Langevin, E. Rio, What is the mechanism of soap film entrainment? Langmuir 27(22), 13406–13409 (2011)
- J. Seiwert, R. Kervil, S. Nou, I. Cantat, Velocity Field in a Vertical Foam Film. Phys. Rev. Lett. **118**(4), 048001 (2017)
- 23. Slash bubbles artist. https://www.slashbubblesparis. com/

- 24. Tallest free-standing soap bubble (guinness world records). https://www.guinnessworldrecords .com/world-records/584518-tallest-free-standing-soapbubble
- S.T. Tobin, A.J. Meagher, B. Bulfin, M. Möbius, S. Hutzler, A public study of the lifetime distribution of soap films. Am. J. Phys. **79**(8), 819–824 (2011)
- E.A. van Nierop, B. Scheid, H.A. Stone, On the thickness of soap films: an alternative to frankel's law. J. Fluid Mech. 602, 119–127 (2008)